
GPS SCORING AT MONTAGUE By John Ellias —

This year at the Montague XC contest, a new scoring system was tested which has the potential to improve the accuracy of our contest scoring. This system is exactly the same as the ones used in full-size soaring contests. The contest was officially scored manually, just as it always has been, but at the same time, a new scoring system was tested using a small GPS logger in each glider. RC cross country soaring has always relied on each team to provide their own time and distance estimates for scoring the contests. While this has generally worked adequately, there have always been inherent errors using this system. Start and finish times are not easy to determine when the glider is at 4,000' agl or higher. Rounding turnpoints can be very difficult and there have been instances where competing teams have felt other teams missed turnpoints. When landing out, we have relied on teams to measure back to the nearest turnpoint using their vehicle's odometer. All these procedures introduce many opportunities for errors. Using GPS, we now have a way to very accurately record each flight and score the entire contest with pinpoint accuracy.

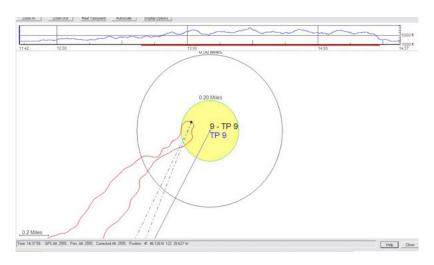
The heart of the system is the small onboard "Skytrace" GPS receiver which logs position and altitude data once per second.



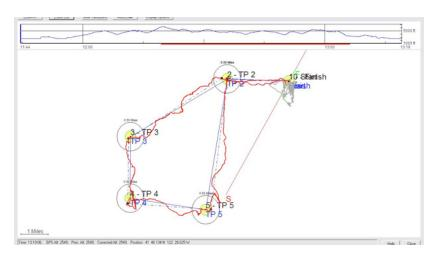
After the flight, the GPS data are downloaded and analyzed by the full-size scoring software "Winscore" developed by Guy Byars.

We first tested the GPS system at the Davis contest in May of this year. We found the system generally worked, but there were a few problems and bugs that arose, mostly because we were using a program that was written for full-size soaring, not RC soaring. Bob Nelson and I systematically worked our way through each of the problems until we were confident that we could actually score the upcoming Montague contest with the new system.

Winscore software uses the 2010 Regional FAI Class Rules for full-size soaring as published on the Soaring Society of America's website. The scoring computations differ somewhat from the FAI scoring that we have used when manually scoring the contest. One difference is Winscore de-values a particular day based on the number of contestants that fail to complete the task. The greater the number of non-finishers the more the day is de-valued. On a de-valued day the winner will get something less than 1000 points. Another difference in the scoring is in the definition of "making a turnpoint". The picture below is a screen shot of a portion of flight as shown by Winscore. It shows that based on the "old" rules, this turnpoint is actually not properly achieved. The glider flew beyond the turnpoint but did not round the turnpoint as the rules call for. However, with Winscore a turnpoint is considered achieved as long as the glider penetrates a 2 mile radius cylinder around the turnpoint. So in the case shown below Winscore considers this an achieved turnpoint.



There are many nice features in the Winscore program. Each contestant's flight can be plotted as shown below. Distances can be measured with ease and great accuracy.



The results of the Montague Cup XC event as scored by Winscore are shown below:

```
Montague Cup
Montague, CA
Friday, June 18, 2010
Preliminary
User Defined 1 Class Day 1
Task: Assigned
                 Name
Start
TP 2
TP 9
                                                          Distance (Miles)
                                                              0.00
2.25
8.30
                TP 2
TP 3
TP 4
TP 5
TP 2
TP 9
TP 2
                                                            8.30
14.34
18.40
20.54
23.34
27.96
34.00
                TP 2
Finish
       10
 Cumulative
Rank Points ID
                                                                                                                   Day
                                                                                    Glider
                                                                                                                           Points
                                       Name
                                                                                                                                          speed
                                                                                                                                                           Distance
                                                                                                                                                                              code
                                                                                                                                                                                              Penalty Points
                                      Politias, John
Norsworthy, Greg
Gradwell, Dean
Henke, Steve
Spicer, Rich
Rolle, Jim
Beardsely, Rich
Brady, Matt
Johnson, Dave
Portwood, David
                                                                                                                                                            44.36
43.97
43.82
44.24
25.12
                                                                                    MXC
XC #8
MXC
                                                                                                                                            18.00
16.81
16.75
                                                                                                                               820
766
                                                                                                                                                                              55A
55A
                 820
                          647
461
273
593
460
424
561
039
                                                                                                                               763
                                                                                                                                                                              55A
                                                                                    SBXC
MXC
                 704
357
                                                                                                                               704
357
                                                                                                                                                                              55A
55A
                 312
                                                                                                                                                            21.98
16.63
13.90
                                                                                                                                                                              55A
55A
55A
       6
                                                                                    SBXC
                                                                                                                               312
                 236
198
                                                                                    MXC
SBXC
                                                                                                                               198
                           555
575
                                                                                                                                 61
46
                                                                                                                                                              4.29
                                                                                    SRXC
                                                                                                                                                                               55A
      10
     11
12
                     3
                          015
525
                                       Stone, Jack
Deleo, Mike
                                                                                                               11
                                                                                                                                                              0.19
                                                                                                                                                                              MD, SSA
MD, SSA
                                                                                    Thermic XL
codes:
     SSA
MD
                   No SSA number on file for this pilot.
Flight less than minimum distance of 1 Miles
Created on Monday June 21, 2010 - 12:42 by Winscore Rev 1, http://www.qfbyars.com/winscore
```

```
Montague Cup
Montague, CA
Saturday, June 19, 2010
Preliminary
User Defined 1 Class Day 2
Task: Assigned
ID Name
1 Start
2 TP 2
9 TP 9
                                                      Distance (Miles)
                                                          0.00
2.25
8.30
                                                        14.34
18.40
20.54
23.34
27.49
                TP 2
TP 3
               TP 3
TP 4
TP 5
TP 6
TP 5
TP 4
TP 3
TP 2
                                                        31.64
34.44
36.58
40.64
42.90
       10
               Finish
 Cumulative
                                                                                                                                                                        Remarks
                                                                                                           Day
                                                                                                                                                                                 Penalty Points
                                                                              Glider
                                                                                                                  Points
  Rank
            Points ID
                                    Name
                                                                                                    Rank
                                                                                                                                 Speed
                                                                                                                                                Distance
                                                                                                                                                                Code
                                                                                                                                                 45.53
44.43
15.18
11.58
39.30
11.49
2.59
0.0
                                                                                                                                   24.98
19.17
                                                                              XC #8
              1498
                         461
                                    Norsworthy, Greg
Ellias, John
Gradwell, Dean
                                                                                                                       732
                                                                                                                                                                  55A
              1460
960
                                                                              MXC
                                                                                                                      640
197
                                                                                                                                                                  55A
55A
                         647
273
593
561
424
460
039
575
555
                                   Gradwell, Dean
Henke, Steve
Beardsely, Rich
Rolle, Jim
Spicer, Rich
Brady, Matt
Portwood, David
Johnson, Dave
                854
746
                                                                                                                                                                  55A
55A
                                                                              SBXC
                                                                                                                       150
       456789
                461
                                                                              5BXC
                                                                                                          6
                                                                                                                      149
                                                                                                                                                                  SSA
                391
                                                                              MXC
SBXC
                                                                                                                        34
                                                                                                                                                                   55A
                198
                                                                                                                                                                  SSA. F
                                                                                                        11
                  85
65
                                                                              SBXC
SBXC
                                                                                                                        39
                                                                                                                                                   2.97
                                                                                                                                                                  SSA
MD, SSA
     10
                         525
015
                                    Deleo, Mike
Stone, Jack
                                                                                                                                                   0.21
                                                                                                                                                                  MD, SSA
SSA, F
     11
                                                                              Thermic XL
                                                                              MXC
codes:
                  No SSA number on file for this pilot.
No flight log.
Flight less than minimum distance of 1 Miles
     55A
     MD
Created on Monday June 21, 2010 - 12:41 by Winscore Rev 1, http://www.gfbyars.com/winscore
```

```
Montague Cup
Montague, CA
Sunday, June 20, 2010
Preliminary
User Defined 1 Class Day 3
Distance (Miles)
0.00
2.25
6.32
8.46
11.25
15.87
18.13
                                                                                                                                                                             Remarks
Distance Code Penalty Points
  Cumulative
Rank Points ID
                                                                                                                         Day
Rank Points
                                                                                                                                                           speed
                                                                                              Glider
                                           Name
                                           Norsworthy, Greg
Ellias, John
Gradwell, Dean
Henke, Steve
Beardsely, Rich
Spicer, Rich
Rolle, Jim
Brady, Matt
Portwood, David
Stone, Jack
                                                                                                                                                             26.56
25.97
23.91
14.28
12.59
21.64
14.73
                                                                                                                                                                               18.77
18.76
18.60
19.37
18.91
18.59
18.97
4.58
6.20
2.36
                 2498
2438
1860
1572
1451
                                                                                                                                                                                                   55A
55A
55A
55A
55A
55A
55A
                                                                                              XC #8
MXC
MXC
SBXC
      1
2
3
4
5
6
7
8
9
                              461
647
273
593
561
460
424
039
575
015
                                                                                                                             1
2
3
6
7
4
5
9
8
10
                                                                                                                                            1000
978
900
718
705
815
721
167
226
86
                                                                                              MXC
MXC
5BXC
                 1451
1206
1182
365
311
89
                                                                                                                                                                                                   55A
55A
55A
                                                                                              SBXC
SBXC
                                                                                              MXC
      11
                     65
                              555
525
                                                                                              SBXC
Thermic XL
                                                                                                                                                                                    0.0
                                           Johnson, Dave
Deleo, Mike
                                                                                                                                                   0
                                                                                                                                                                                                   SSA, F
codes:
                     No SSA number on file for this pilot. No flight \log.
 created on wednesday July 07, 2010 - 19:37 by winscore Rev 1. http://www.gfbyars.com/winscore
```

	tive Sco Points	re ID	SSA#	Name	Jun 20, Dist: Glider	18.1 Mi	Jun 19, Dist: Points	42.9 Mi	Jun 18, Dist: Points	42.3 Mi	Points
1	2498	461	0	Norsworthy, Greg	XC #8	1	1000	1	732	2	766
2	2438	647	Ö	Ellias, John	MXC	2	978	2	640	1	820
3	1860	273	0	Gradwell, Dean	MXC	3	900	4	197	3	763
4	1572	593	0	Henke, Steve	SBXC	6	718	5	150	4	704
5	1451	561	0	Beardsely, Rich	MXC	7	705	3	510	7	236
6	1206	460	0	Spicer, Rich	MXC	4	815	8	34	5	357
7	1182	424	0	Rolle, Jim	5BXC	5	721	6	149	6	312
8	365	039	0	Brady, Matt	SBXC	9	167	11	0	8	198
9 10	311	575	0	Portwood, David	SBXC	8	226	7	39	10	46
10	89	015	0	Stone, Jack	MXC	10	86	11	0	11	3
11	65	555	0	Johnson, Dave	5BXC	11	0	10	4	9	61
12	29	525	0	Deleo, Mike	Thermic XL	11	0	9	28	12	1

A quick review of the scores as scored by Winscore vs. manual scoring shows very close correlation:

Team ID	Manual Score	Winscore
461	2980	2498
647	2918	2438
273	2183	1860
593	1988	1572
561	1713	1451
424	1392	1182
460	1384.2	1206
015	857.5	89
039	394.1	365
575	323.1	311
555	67.8	65
525	13.2	29

Notice that the Winscore scores are less than the manual scoring. This is because two of the days were de-valued by Winscore since there were many non-finishers on those days. The other discrepancy was with team 015. The reason for the difference between the manual and Winscore scores was that on the Sunday flight, Winscore determined the first turnpoint was never properly achieved by team 015, and therefore the flight was considered to have ended at the first turnpoint.

Based on our experience at Montague we are ready to score the next contest officially with gps using Winscore.